



the fine art of porcelain








## (walnut canyon)

pattern layout brochure

These layout suggestions are provided as a service by Marazzi USA. The calculations are believed to be accurate and correct; however, final responsibility for pattern calculation and usage rests with the user.


actual grout joint may, of necessity, vary from the grout joint size specified. The actual grout joint size shall be at least three times the actual variation of facial dimensions of the tile supplied. Example: for tile having a total variation of 1/6 inch in facial dimensions, a minimum of 3/16 inch grout joint shall be used. Nominal centerline of all joints shall be straight with due allowances for hand-molded or rustic tiles. In no circumstance






Size	Percent
6½"x 6½" / 13"x 13" / 20"x 20"	100%


<sup>\*</sup>Pattern shown in image



Size	Percent
6½"x 6½" / 13"x 13" / 20"x 20"	100%









Size	Percent
6½"x 6½" / 13"x 13" / 20"x 20"	100%

<sup>\*</sup>Pattern shown in images







Size	Percent
6½"x 6½"	75.00%
13"x 13"	25.00%




Size	Percent
6½"x 6½"	25.00%
13"x 13"	75.00%



Size	Percent
13"x 13"	30.76%
20"x 20"	69.24%



Size	Percent
6½"x 6½"	20.00%
13"x 13"	80.00%



Size	Percent
6½"x 6½"	13.33%
13"x 13"	26.67%
20"x 20"	60.00%

## MARAZZI**⊠** isa

American Marazzi Tile, Inc. Headquarters & Manufacturing Plant

359 Clay Road East Sunnyvale, Texas 75182

T 972.226.0110 F 972.226.5629 www.marazzitile.com contact@marazzitile.com