



# GLAZED CERAMIC TILE

Let the earthy tones of Pozzalo glazed ceramic tile envelop you with a sense of radiating warmth.

With Pozzalo, you'll capture the classic ambience of a distant travertine courtyard, anyplace you desire.

- Travertine look
- Available in five colors
- Ideal for floors and walls alike

#### FIELD TILE









Sail White PZ91

Coastal Beige PZ92

Weathered Noce PZ93

Manor Gray PZ94

#### MOSAIC TILE



Universal Mosaic Blend PZ99

#### DECORATIVE ACCENTS



Universal PZ99

#### SIZES, SHADE VARIATION & PRICING



18 x 18 Floor Tile (17 7/8" x 17 7/8") (45.2 cm x 45.2 cm)



12 x 12 Floor Tile (11 13/16" x 11 13/16") (30 cm x 30 cm)



9 x 12 Wall Tile (8 15/16" x 11 15/16") (22.7 cm x 30.3 cm)



6 x 6 Wall Tile (6" x 6") (15.2 cm x 15.2 cm)

(12" x 24" sheet) (30.48 cm x 60.96 cm sheet)



(V3)

Tile Thickness: 5/16" Wall & Floor, 1/4" Mosaics Recommended Grout Joint: 3/16" Floor, 1/8" Mosaics, 1/16" Wall Relative Pricing: Low

#### TRIM





S4309 3 x 9





SN4309 3 x 3







Radius Bullnose

A4200 2 x 6

Quarter Round A106 1 x 6 Corner UC106 1 x 1



Floor Bullnose

P43C9 3 x 12

Surface Bullnose S4269 2 x 6



Surface Bullnose Outcorner SN4269 2 x 2



Bullnose S4669 6 x 6



SCRL4669 6 x 6



Radius Bullnose Outcorner AN4200 2 x 2



26CRWL 2 x 6


Counter Rail Corner 22CRCN 2 x 2




S886MS 2 x 2




#### PATTERN IDEAS



Diamond Pattern 100 pcs. per 100 s/f 12 x 12 100%



**Grid Pattern** 100 pcs. per 100 s/f 12 x 12 100%



**Brick Pattern** 100 pcs. per 100 s/f 12 x 12 100% OR 400 pcs. per 100 s/f 6 x 6 100%

## PERFORMANCE CHARACTERISTICS 😓



	C.0 Wet	O.F. Dry	Moisture Absorption	Breaking Strength	MOH's	Abrasion Resistance	Chemical Resistance
FLOOR	≥0.60	≥0.65	<3%	>250 lbs.	8.0	4	Resistant
WALL	≥0.50	≥0.80	<20%	100-230 lbs.	4.0-6.5	N/A	Resistant
MOSAICS	≥0.60	≥0.65	<3%	>250 lbs.	8.0	N/A	Resistant

#### Cleaning Procedures

- Remove loose dust and dirt with a damp cloth or sponge
- Use a neutral, non-abrasive cleaner suitable for ceramic tile
- Remove cleaning solution with a clean, damp sponge or mop

#### Installation Methods

#### **Backing Materials**

- Concrete
- Mortar bed
- Cementitious backer board

### Setting

- Latex modified thin-set
- Epoxy

#### Grouting

- · Sanded grout
- Recommended grout joint: 3/16" Floor, 1/8" Mosaics and 1/16" Wall

#### **APPLICATION**

# FLOOR & MOSAICS LT HVY RES COM COM EXT Floors † Walls/Backsplashes Countertops Pool Lining WALL LT HVY RES COM COM EXT Floors † Walls/Backsplashes

			$\bigcirc$	Countertops
$\bigcirc$	$\bigcirc$	$\bigcirc$	$\bigcirc$	Pool Decking
$\bigcirc$	$\bigcirc$	$\bigcirc$	$\bigcirc$	Pool Lining

#### APPLICATION NOTES:

- † Water, oil, grease etc. create slippery conditions. Floor applications with exposure to these conditions require extra caution in product selection. Suitable for exterior walls only in non-freezing climates when proper installation methods are followed.
- Floor field tile suitable for pool linings in non-freezing climates only. Not for use on ramps.
- For additional information, refer to Factors to Consider at www.americanolean. com/CommercialFactors.

#### NOTES

Since there are variations in all fired ceramic products, the tile and trim supplied for your particular installation may not match these samples. Final selection should be made from actual tiles and trim and not from tile and trim samples or color reproductions. Manufactured in accordance with ANSI A137.1 standards.





POST CONSUMER PRE CONSUMER RECYCLED MATERIALS RECYCLED MATERIALS



American Olean Greenworks is part of the Mohawk Greenworks  $^{\mathsf{TM}}$  corporate initiative. Visit mohawkgreenworks.com for more details.