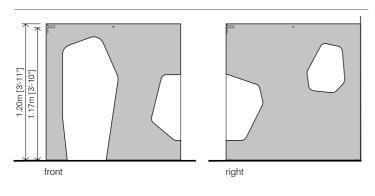
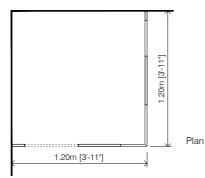
KYOTO INDOOR 2W

SmartPlayhouse

Inspired by Japanese architecture with a futuristic style. Ideal for children to develop their imagination.





FEATURES:

The Kyoto Indoor will be the star of the children's playroom. With multiple openings, it will be a safe place to play. Hard, easy to assembly and with all rounded edges.

Corner model to install in existing walls, so only 2 walls needed.

TECHNICAL SPECIFICATIONS:

Materials:

The indoor childrens playhouses are made up of four outside walls and a horizontal roof. The main material is black MDF wooden boards (Medium Density Fiberboard) coated with melamine on white, 19mm thick. The hardware is made of steel.

Openings:

There are a total of 3 openings; one of them is to enter, and another located on the corner.

Assembly: Fitting system to existing walls are not supplied. Assembly is very simple. In 15' will be ready to play.

Total weight: 33 Kg (53 lbs)

Dimensions (W x D x H): 1,05x1,05x1,20m (3'-5"x3'-5"x3'-11")


Recommended age: - From 3 to 7 years old.

OPTIONAL EXTRAS:

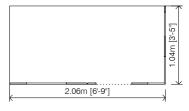
- Roof. We can also provide a full roof on white wood.

RELATED PRODUCTS:

Corner option 2 Walls



Corner option 3 Walls



29/01/2015 13:57:32





High Security Standards Best quality Nordic Pedagogy

