## **DOREL ASIA**


Sectional sofa Model No: WM3508

**UPC CODE:** 

0-65857-15548-8

NOTE:

THIS INSTRUCTION BOOKLET CONTAINS <u>IMPORTANT</u> SAFETY INFORMATION. PLEASE READ AND KEEP FOR FUTURE REFERENCE.



Lot number: (TAKEN FROM CARTON)

Date of purchase:

\_\_\_\_\_/ \_\_\_\_\_/ \_\_\_\_\_\_/

### DO NOT RETURN PRODUCT TO THE STORE.

If a part is missing or damaged, contact our customer service department. We will replace the part **FREE** of charge.



Tel #: 1-800-295-1980 E-Mail: das@dorel.com Fax #: 514-353-7819

#### **CUSTOMER SERVICE**

If you have any questions about this product, contact our customer service representative.

**CALL 1-800-295-1980** 

Customer Service Department No. 413 12345 Albert-Hudon Boulevard, Suite 100 Montreal, Quebec Canada H1G 3L1

E-MAIL: das@dorel.com

## **NOTES**

- \* Ensure all parts and components are present before beginning assembly.
- \* Assemble on soft, smooth surface to prevent damage to product finish.
- \* **DO NOT** use power tools.
- \* CAUTION: Adult assembly required.
- \* Assembly and handling will require two people.
- \* Estimated assembly time: 8 minutes.

#### CARE AND CLEANING

Wipe away spills immediately to prevent staining. Use a cloth dampened with water or a professional product to clean the fabric. Always test an inconspicuous area first. Allow upholstery to dry and brush lightly. Keep away from heat to avoid glazing, melting or scorching.

#### **MAINTENANCE**

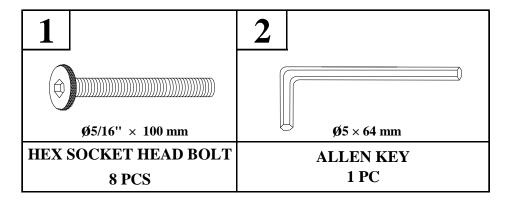
Check bolts/screws periodically and tighten them if necessary.

#### DOREL ASIA LIMITED WARRANTY

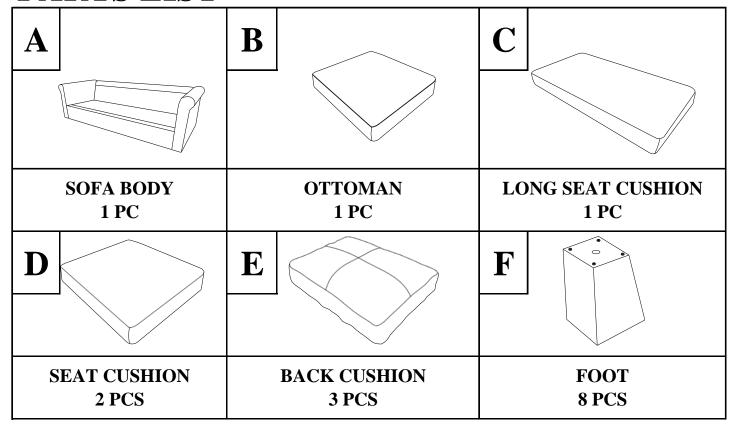
Dorel Asia warrants its product to be free from defects in material and workmanship and agrees to remedy any such defect. This warranty covers 1 year from the date of original purchase. This warranty is valid only upon presentation of proof of purchase. This is solely limited to the repair or replacement of defective furniture components and no assembly labor is included. This warranty does not apply to any product which has been improperly assembled, subjected to misuse or abuse or which has been altered or repaired in any way. This warranty gives you specific legal rights and you may also have other rights which vary from State to State.

WARNING: Should this product become damaged, and/or components are broken or missing, DO NOT USE.

# **HARDWARE LIST**

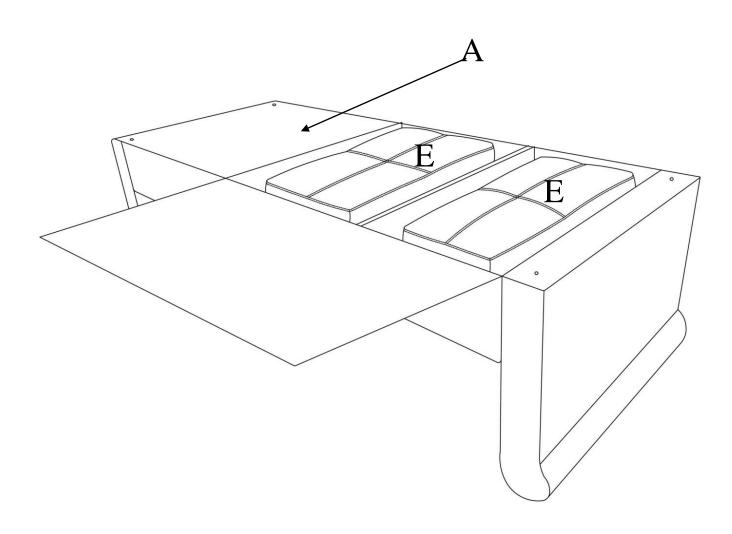


# **PARTS LIST**



## **STEP 1:**

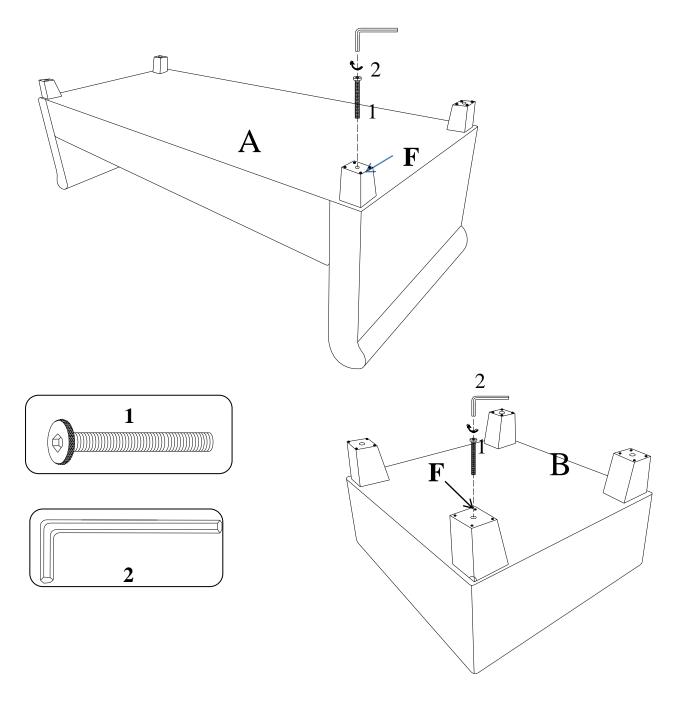
With the help of another person, gently lay the sofa body (A) upside down on a clean smooth surface. Back cushions (E) have been packaged underneath the sofa body (A). Gently pull back the lining off the velcro strips to remove back cushions (E).



## **STEP 2:**

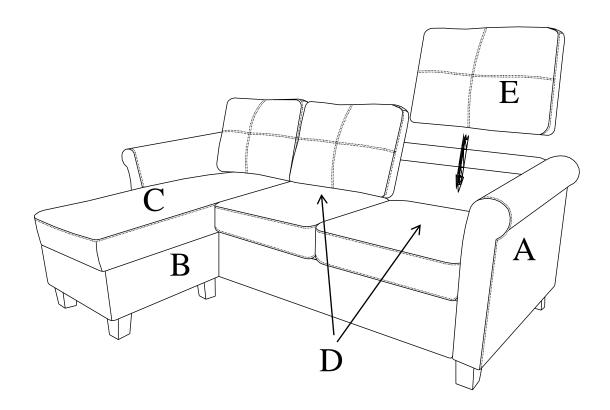
Screw feet (F) into the ottoman (B) and sofa body (A) with hex socket head bolts (1). Use Allen key (2) to tighten the bolts.

Turn the sofa body (A) and ottoman (B) upright.



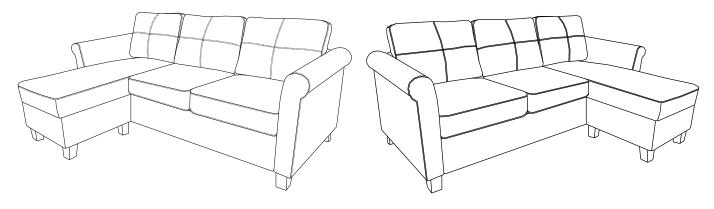
## **STEP 3:**

Place back cushions (E), seat cushions (D) and long seat cushion (C) on the sectional.



## NOTE:

Ottoman (B) can be placed on either the left or right side of the sofa main body.



CAUTION: This unit is intended for use only with the products and/or maximum weights indicated. Use with other products and/or products heavier than the maximum weights indicated may result in instability or cause possible injury.

Wipe away spills immediately to prevent staining. Use a cloth dampened with water or a professional product to clean the fabric. Always test an inconspicuous area first. Allow upholstery to dry and brush lightly. Keep away from heat to avoid glazing, melting or scorching.

That's it! You've finished assembling your sectional sofa.

#### DO NOT RETURN PRODUCT TO THE STORE.

If a part is missing or damaged, contact our customer service department. We will replace the part **FREE** of charge.



Tel #: 1-800-295-1980 E-Mail: das@dorel.com Fax #: 514-353-7819

# **Customer Service**

## PLEASE DO NOT RETURN THIS PRODUCT TO THE STORE

PLEASE CONTACT CUSTOMER SERVICE REPRESENTATIVES AT THE FOLLOWING NUMBERS SHOULD THERE BE ANY MISSING OR DEFECTIVE PART(S).

	ervice Phone Number 1-800-295-1980 Email: das@dorel.com ervice Fax Number 514-353-7819
Request Date:	
1	
Name:	
Shipping Address:	
11 0	
Street & Number:	
~	
City & State:	
Zip Code:	
Zip Code.	
Day Time Phone Number:	
(including area code)	
(merading area code)	
Date & Place of Purchase:	
suce & Finee of Furchase.	
	Part(s) description and quantity (Please be sure to list model number or SKN number