# T~TRAK

### **HEADS-LINE VOLTAGE**

#### **GENERAL PRODUCT INFORMATION:**



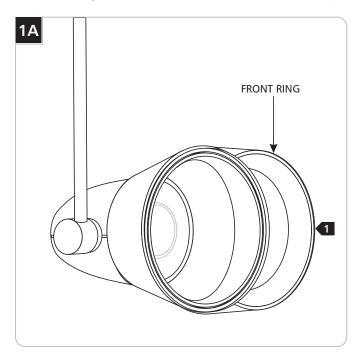
This product is suitable for indoor dry locations only.

This product is intended for use only with Tech Lighting Power Jack & T~trak™ systems.

This product is patented (U.S. PAT. 7,172,332).

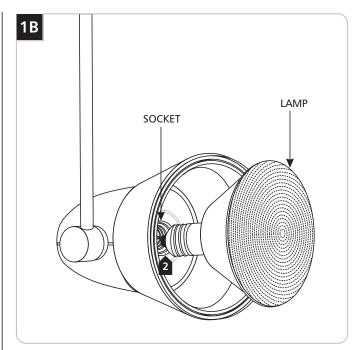


## Installing the PAR20 or PAR30 Lamp



**NOTE:** Turn off power to the system before installing, removing, or relamping the fixture.

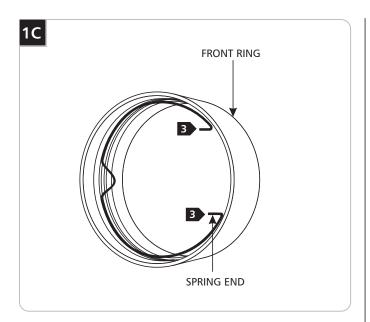
1 Remove the front ring from the body by unscrewing it counterclockwise.



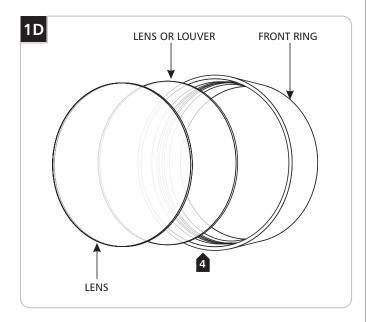


2 Screw the lamp into the socket.

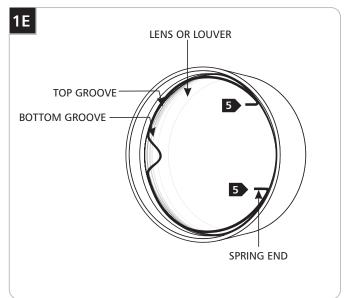
**NOTE:** Steps 3 to 5 is required only if a lens (optional) or louver (optional) is being used with the fixture.



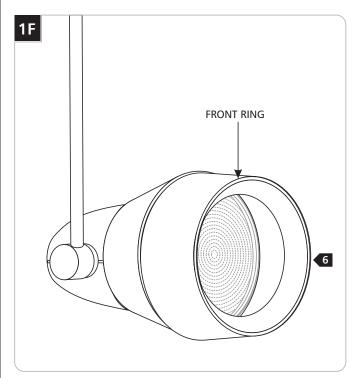
Squeeze the spring ends and remove it from the front ring.



Place one or at most two lenses and/or louver into the front ring.

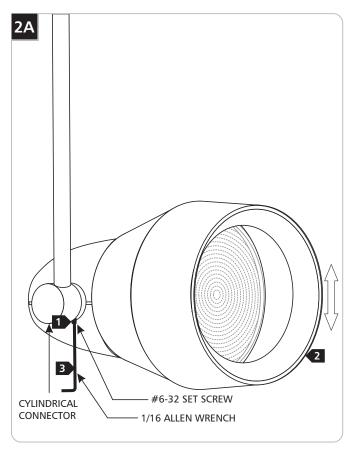


Squeeze the spring ends and place it on top of the lenses (louver) and into the top groove of the front ring. Use the bottom groove if a single lens or louver is used.



6 Replace the front ring.

## SPECIAL INSTALLATION: Locking the Fixture in Permanent Position (Optional)



- To lock the fixture head in a permanent vertical position, loosen (Do Not Remove) the #6-32 set screw on cylindrical connector with the provided 1/16 Allen wrench.
- 2 Rotate the fixture head to the desired position.
- 3 Tighten the #6-32 set screw with the 1/16 Allen wrench.

### IMPORTANT SAFETY INSTRUCTIONS

To reduce the risk of fire, electrical shock, exposure to excessive UV radiation, or injury to person:

- Use this fixture indoors only.
- Do not look directly at the lighted lamp.
- Do not remain in light if skin feels warm.
- Risk of fire: Use only the type of lamp and maximum wattage indicated in this instruction manual.
- Never cover the lamp with anything. Never place flammable material close to your fixture.
- Never turn the fixture on and off by connecting and disconnecting the lamp.
- Do not touch the lamp while the fixture is on. This surface may be HOT.

### **SAVE THESE INSTRUCTIONS!**

## T~TRAK

a brand of TECH LIGHTING

7400 Linder Ave, Skokie, IL 60077 847.410.4400

### www.ttraklighting.com

© 2010 Tech Lighting, L.L.C. All rights reserved. The "T~trak™" graphic is a registered trademark of T~trak™. T~trak™ reserves the right to change specifications for product improvements without notification.

A Generation Brands Company