

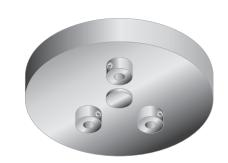
#### **GENERAL PRODUCT INFORMATION:**



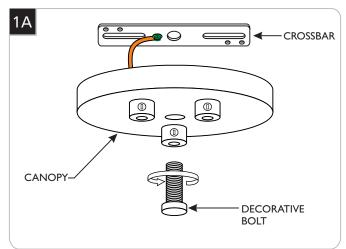
This product can mount to either a 4" square electrical box with a round plaster ring or an octagon electrical box.

This product is suitable for damp locations.

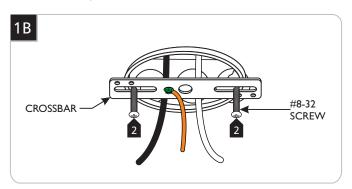
This instruction shows a typical installation.



## **Preparing the Canopy**

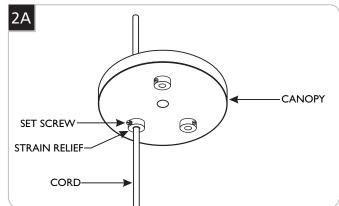


Remove the crossbar from the canopy by completely unscrewing the decorative bolt.



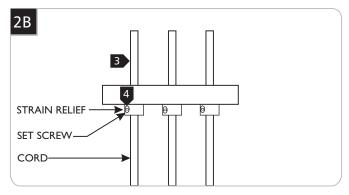
2 Mount the crossbar assembly to the electrical box with the two provided #8-32 screws.

#### Install the Fixture

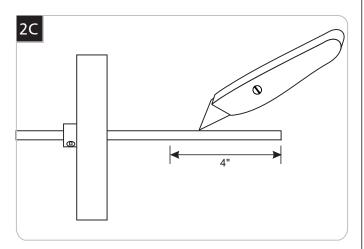


- Loosen (**Do Not Remove**) the set screw on each strain relief.
- 2 Feed a fixture cord through each the strain relief.

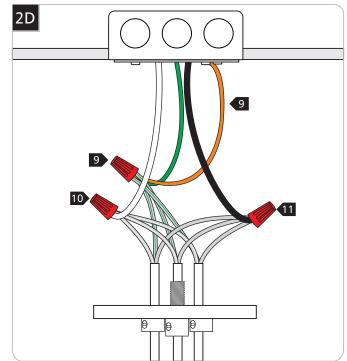
Note: Taping down the frayed end of the cloth may assist in feeding it through the strain relief.



- Adjust each fixtures' height (from bottom of the fixture shade to top of the canopy) by pulling the fixture cords through the strain relief.
- 4 When the desired look is achieved, tighten the set screw on each strain relief.

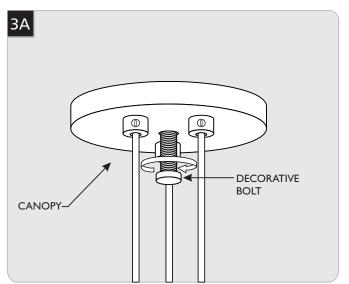


- **5** Leave 6" of the cord behind the canopy for power connections. Cut the excess cord.
- From the end of the cord, strip the insulation 4" using a sharp knife. Make sure not to nick the inner wires.
- **7** Strip the end of the wires.
- 8 Repeat for all the cords



- Ground the fixture wires with the green tracer and the mounting plate to a suitable ground in accordance with local electrical codes.
- Connect the fixture wires with the white tracer to the neutral power line wire.
- Connect the remaining fixture wires to the hot power line wire.

# **Install the Canopy**



- Place all wires and wire nut connections properly inside the electrical box.
- 2 Align the canopy center hole with the crossbar center hole.
- 3 Slide the canopy up against the ceiling and secure it in place by tightening the decorative bolt.

### **SAVE THESE INSTRUCTIONS!**



7400 Linder Ave, Skokie, IL 60077 847.410.4400

www.techlighting.com

© 2013 Tech Lighting, L.L.C. All rights reserved. The "Tech Lighting" graphic is a registered trademark of Tech Lighting, L.L.C. Tech Lighting reserves the right to change specifications for product improvements without notification.

A Generation Brands Company