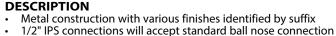


Specifications



for 3/8" tubing

Includes optional hot and cold temperature indicators

Hydrolock[™] quick connect installation

Includes metal pop-up waste assembly

• For use with 9000 valve

• Designed to be installed through 3, 1-1/8" dia. holes

OPERATION

Lever style handles

Features a pivoting spout with self-centering feature - total rotation of 94°

Maximum handle rotation angle is 90° to full on for either handle

Rotate hot side handle counterclockwise to open and clockwise to close

Rotate cold side handle clockwise to open and counterclockwise to close

FLOW

 Flow is limited to 1.5 gpm max (5.7 L/min) at 60 psi, for products made before October 2008 flow is limited to 2.2 gpm max. (8.3 L/min)

CARTRIDGE


 1224 cartridge design with nonmetallic/nonferrous and stainless steel materials

STANDARDS

- Certified to ANSI/NSF 61/9
- Contains no more than 0.25% weighted average lead content
- Complies with California Proposition 65 and with the Federal Safe Drinking Water Act
- ADA for lever handle

WARRANTY

- Lifetime limited warranty against leaks, drips and finish defects to the original consumer purchaser
- 5 year warranty if used in commercial installations



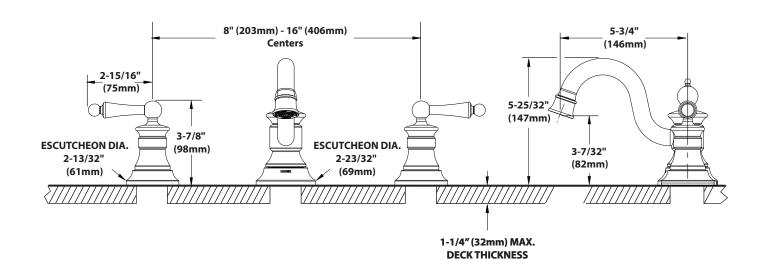
WATERHILL™ Two-Handle Widespread Lavatory Faucet Trim

Models: TS418 series

Valve: 9000

NOTE: FOR DECK THICKNESS 1-1/2" to 3", USE SERVICE KIT #115001. VALVES INSTALL THROUGH 1-1/4" DIA. HOLE. NOTE: SPOUT INSTALLS THROUGH 1-1/8" MIN. DIA. HOLE. VALVES INSTALL THROUGH 1-1/8" MIN. DIA. HOLE.





NOTE: FOR DECK THICKNESS 1-3/8" - 3", USE SERVICE KIT #115001. VALVES INSTALL THROUGH 1-1/4" DIA. HOLE

CRITICAL DIMENSIONS

(DO NOT SCALE)

FOR MORE INFORMATION CALL: 1-800-BUY-MOEN www.moen.com