# **Vestige® Technical Specification**

## **Towel Ring**

## YB5686

### **Stock Numbers:**

- YB5686BN Towel Ring Brushed Nickel Finish
- YB5686CH Towel Ring Chrome Finish
- YB5686ORB Towel Ring Oil Rubbed Bronze Finish
- YB5686PW Towel Ring
  Pewter Finish

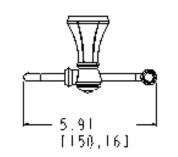
**Materials:** 

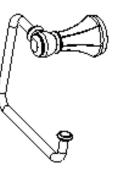
zinc. Ring is aluminum.

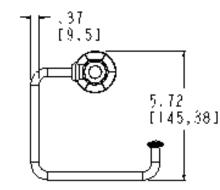
Towel Ring base is constructed of

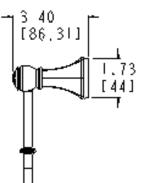


### **Dimensions:**









### **Installation Instructions:**

- 1. Remove the mounting bracket from the body by loosening the setscrew.
- 2. Position the assembled unit on the wall where desired.
- 3. Lightly mark the outline of each base.
- 4. Center a mounting bracket within each base outline with "UP" facing you .
- 5. Mark the 2 large hole locations of each mounting bracket.
- 6. Attach each mounting bracket to the wall, using the wall anchors provided
- Mount each base on the corresponding mounting bracket. Check and make sure that the base set screw hole(s) are facing down. Assemble a set screw to each base. Use the allen wrench included in hardware kit to tighten each set screw and secure the assembly to the mounting bracket(s).

### **Cleaning Instructions:**

To preserve the fine finish of this product, clean only with a soft damp cloth. Dry well. Do not use commercial or abrasive cleaners.

Stock Number:\_

Towel Ring

By Creative Specialties

25300 AL MOEN DRIVE • NORTH OLMSTED, OH 44070 CORPORATE HEADQUARTERS: (800) 321-8809 • FAX: (800) 848-6636 INTERNATIONAL: (440) 962-2000 • FAX: (440) 962-2726 CUSTOMER SERVICE (USA): 800-882-0116 • FAX: (888) 379-2720 WWW.MOEN.COM

©Copyright Creative Specialties International

Literature #BA1275