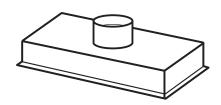


### SPECIFICATION SHEET

# RMPE7004 POWER PACK



Exterior or attic-installed blower provides higher exhaust options, ranging from 600 to 1,500 CFM.

#### **FEATURES**

- 430 Stainless Steel #4 Brushed facing
- Fully enclosed bottom
- 8" round duct connect/backdraft damper
- Use with exterior-mounted or attic-installed remote blowers for different levels of exhaust capacity (see specifications)
- Multi-speed control
- Halogen lighting, Type GU10, MR16, shielded, 120V 50W max. (2 bulbs included)
- Dishwasher-safe aluminum filter features a quick-release latch and professional style appearance
- 27-9/16" wide design fits cabinet or custom hood that's 30" to 42" wide
- Heat Sentry<sup>™</sup> automatically turns blower to high speed when excess cooking heat is detected

#### **OPTIONS**

- 8" to 10" transition (Model 414) (Required to connect Power Pack to Exterior Blower)
- Replacement grease filters available
- Stainless liner (RML7030L, RML7036L, RML7048L, RML7030S, RML7036S, RML7048S)
- Interior blower version (RMP1) available, providing 400 CFM of exhaust

#### TYPICAL SPECIFICATION

Range hood shall be Broan Model RMPE7004.

Unit shall be for indoor use only.

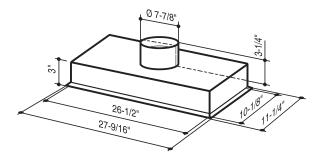
Power pack shall connect to exterior or attic-installed remote blower.

Unit shall have multi-speed fan switch and separate light switch. Bottom shall be fully enclosed.

Unit shall be U.L. and cUL listed.

#### **SPECIFICATIONS**

W ITH OPTIONAL BLOWER MODELS		BLOWER CFM	VO LTS	AM PS	DUCT
331Н	wallor moof mount mem ote bbwers	600 m ax.	120	0.83 (lights only) + 6.0 max. (obwer only)	8-in. round at the hood. See bbwer specs for duct requirem ents.
332Н		900 m ax.			
335		1200 m ax.			
336		1500 m ax.			
HLB3	attir installed inline blowers	280 m ax.			
HLB6		600 m ax.			
HLB9		800 m ax.			
HLB11		1100 m ax.			



Mount power pack so bottom of unit is 24" to 30" above cooking surface.

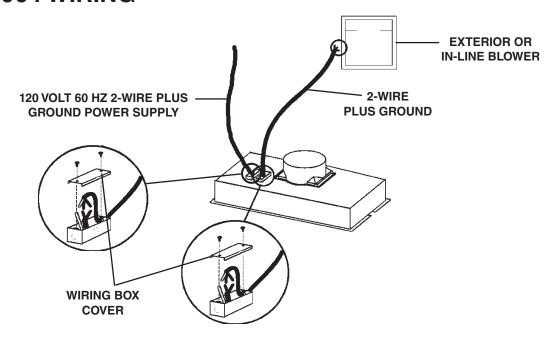


Broan-NuTone LLC Hartford, Wisconsin www.broan.com 800-558-1711 Broan-NuTone Canada Mississauga, Ontario www.broan.ca 877-896-1119

REFERENCE	QTY.	REMARKS	Project
			Location
			Architect
			Engineer
			Contractor
			Submitted by Date

90L 99043178D

### **RMPE7004 WIRING**



## **RMPE7004 MOUNTING**

## HOLE IN THE BOTTOM OF THE CABINET

